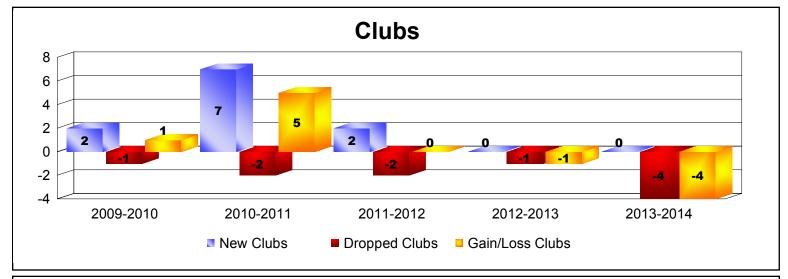
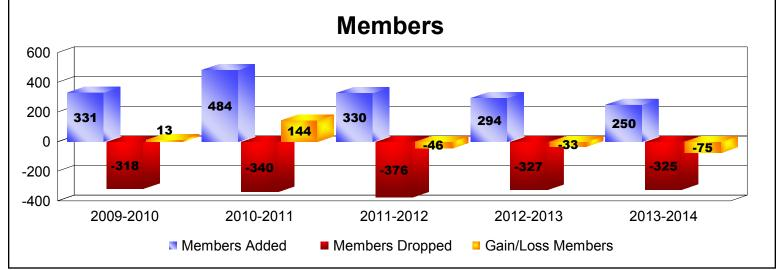
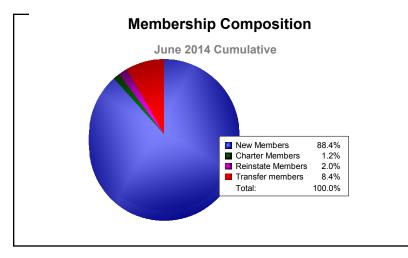
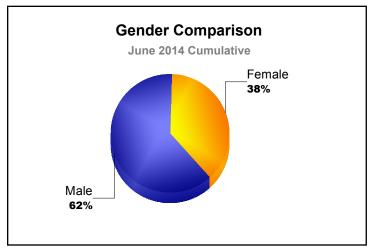
Year	New Clubs	Dropped Clubs	Gain/ Loss Clubs	New Members	Charter Members	Reinstate Members	Transfer Members	Total Member Added	Total Members Dropped	Gain/ Loss Members
2009-2010	2	-1	1	241	56	11	23	331	-318	13
2010-2011	7	-2	5	196	247	12	29	484	-340	144
2011-2012	2	-2	0	220	68	11	31	330	-376	-46
2012-2013	0	-1	-1	258	2	5	29	294	-327	-33
2013-2014	0	-4	-4	221	3	5	21	250	-325	-75
Average	2	-2	0	227	75	9	27	338	-337	1









MBR0065 Page 1 of 1 9/2/2014 12:29:59PM